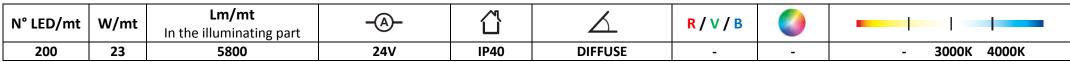


Esse

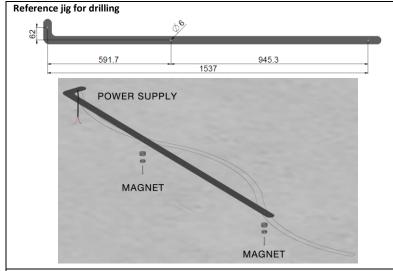
ESA.NNN.CO.A.TO.FS



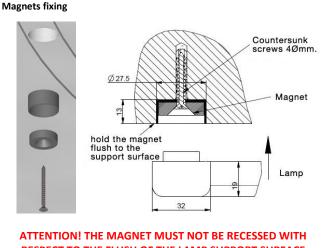
Designer Lionello Pradegan



Model On-wall/ceiling Led light body in white Corian® and aluminum in the not visible part. Curvilinear aesthetics shape. Finish: opaque white in view. It is provided with 1m bipolar cable for the electrical connection, positioning jig and supports for the fixing. Indoor installation, assembly by two magnets fixed with countersunk head screws 4mm diameter. Easy positioning thanks to the reference jig.

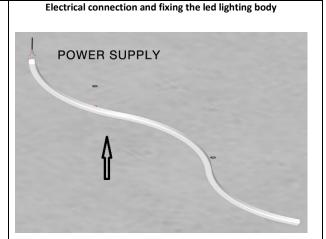


Define the lamp position. Arrange the jig to the wall/ceiling to define position of the electricity supply hole and of the two magnets.

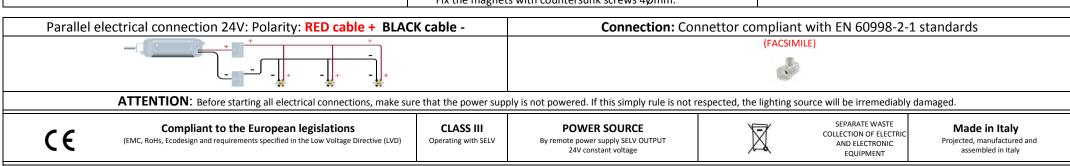


RESPECT TO THE FLUSH OF THE LAMP SUPPORT SURFACE

Fix the magnets with countersunk screws 40mm.



Connect the power cables to the lamp, align and place the lamp supports in the magnets positions.



HI Project Srl Via Mario Luciani 4/E - 32032 Feltre (BL)

Tel. 0439 310098